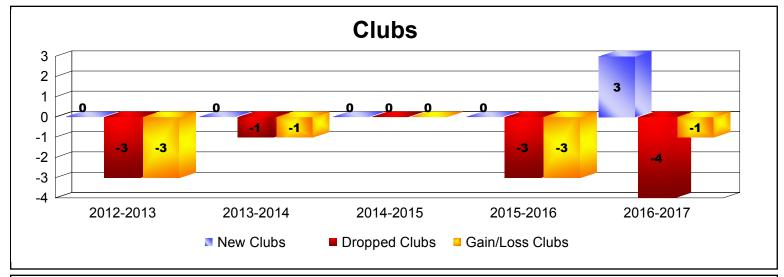
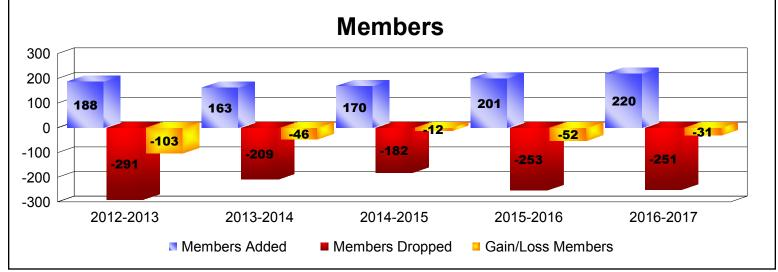
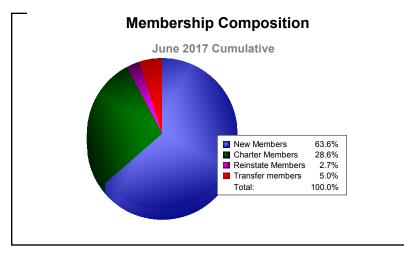
District 24 A

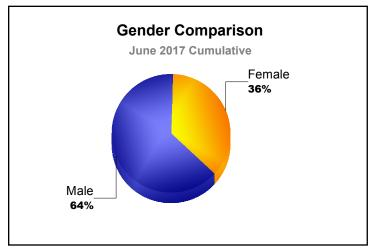
As of June 2017 Cumulative

Year	New Clubs	Dropped Clubs	Gain/ Loss Clubs	New Members	Charter Members	Reinstate Members	Transfer Members	Total Member Added	Total Members Dropped	Gain/ Loss Members
2012-2013	0	-3	-3	145	1	11	31	188	-291	-103
2013-2014	0	-1	-1	141	1	6	15	163	-209	-46
2014-2015	0	0	0	156	0	5	9	170	-182	-12
2015-2016	0	-3	-3	143	3	7	48	201	-253	-52
2016-2017	3	-4	-1	140	63	6	11	220	-251	-31
Average	1	-2	-2	145	14	7	23	188	-237	-49









MBR0065 Page 1 of 1 7/21/2017 12:48:39PM